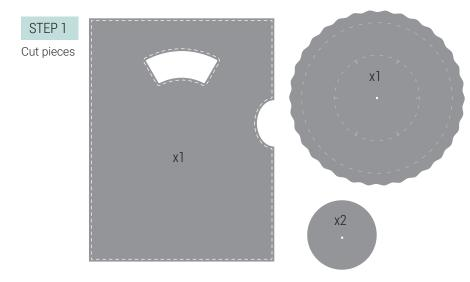
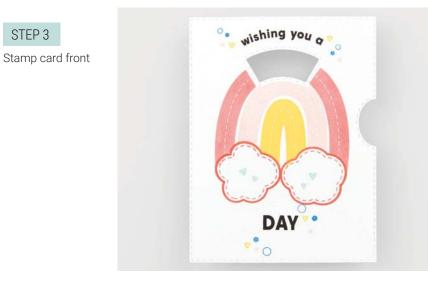
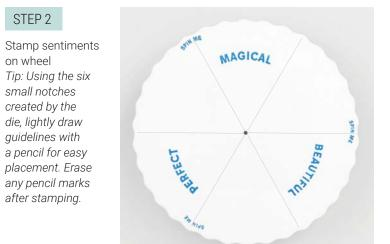
Card Front Spinner can be used with various stamp sets. See example below.





## STEP 4

Assemble card



STEP 2

on wheel

small notches


created by the die, lightly draw guidelines with

after stamping.



Attach disks to front and back of wheel with a brad

Apply 3-D foam tape to front disk and attach to back side of card front



Apply 3-D foam tape to back disk and attach to card base