
Something Fierce Mini Album Workshop



The following materials list and cutting diagrams are designed to create this 20 page mini album to document that special person, place or event.

Materials Needed:

- Z3043 My Creations Mini Book
- X7240C Something Fierce Complements
- X7240E Something Fierce PML Cards
- Z4253 Something Fierce Puffy Stickers
- Z4216 Raspberry Bakers Twine
- 1 Sheet of Carolina CS
- 1 Sheet of Pewter CS
- 1 Sheet of White Daisy CS

Additional Items Needed: (if necessary)

• Z2060 Thin 3-D Foam Tape

You will not be cutting many of the white mats shown as they represent your photos.

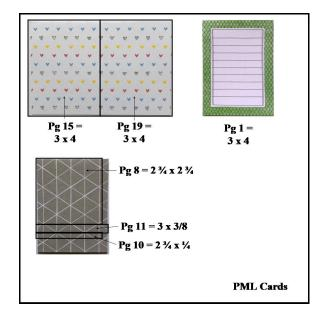
Some of the pages utilize both the front and back of the Cardstock or PML card. This will be obvious as you are assembling.

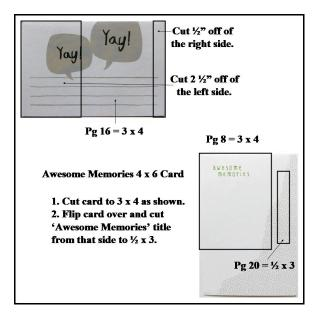
Cutting Guide

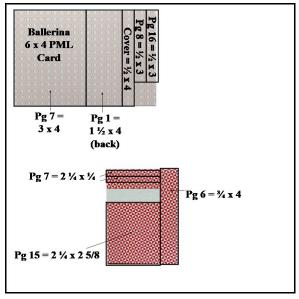
Carolina CS Cover = 7 ½ x 4 ½				Inside Cover = 4 ¾ x 4 ½
Pg 1 = 6 x 4		Pg 5 = 6 x 4		
Pg 4 = 4 x 3	Pg 11 = 4 x 3			Pg 19 = 4 x 3


Inside Cover (DS) = 6 x 4	Pg 2 (LS) = 6 x 4			
Pg 13 (LS) = 6 x 4	Pg 3 (LS) = 3 x 4			
Inside Cover (LS) = 2 ½ x 4 ½	Pewter CS			

Cover = 6 x 4	Pg 9 = 3 x 4	
Pg 5 = 5 ¾ x 3 ¾	Pg 11 = 5 ¾ x 3 ¾	
Pg 15 = 5 ¾ x 3 ¾	Pg 16 = 5 ½ x 3 ½	
White CS		









"Something Fierce Mini Album" Instructions:

